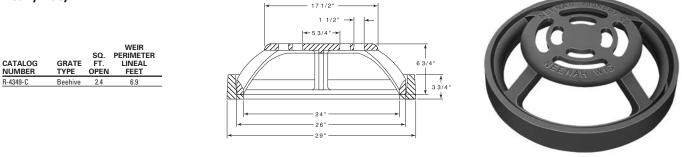


R-4349-C Median Drain Frame, Grate

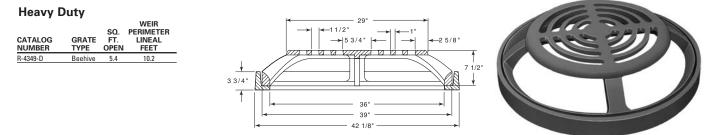
Heavy Duty



For use in narrow median on divided highways, freeways or expressways. Provides large capacity drainage when required during heavy rainfalls.

R-4349-D

Median Drain Frame, Grate

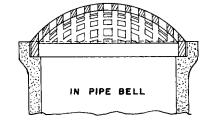


For use in narrow median on divided highways, freeways or expressways. Provides large capacity drainage when required during heavy rainfalls.

R-4350 Series Beehive Grate for Sewer Pipe Bell

Heavy Duty

CATALOG NUMBER	GRATE TYPE	SQ. FT. OPEN	WEIR PERIMETER LINEAL FEET
R-4350-1	Beehive	0.3	2.7
R-4350-A	Beehive	0.3	3.1
R-4350-B	Beehive	0.4	3.9
R-4350-C	Beehive	0.6	4.8
R-4350-D	Beehive	1.0	5.8
R-4350-E	Beehive	1.7	7.6





Bell and spigot vitrified clay and concrete pipe are made under many specifications and dimensions vary. Check the grate sizes in the table to be sure they will fit the pipe you are using.

Dimensions in inches						
Catalog No.	Pipe Size	Diameter	Thickness at Rim	Overall Height		
R-4350-1	8	10 3/8	2	4		
R-4350-A	10	12	1	4		
R-4350-B	12	14 3/4	2 1/2	5 1/2		
R-4350-C	15	18 1/4	2 1/2	6 1/4		
R-4350-D	18	22	3	7 1/2		
R-4350-E	24	29	3	9		